

Superior quality for a superior lifestyle.

At **Superior Recreational Products**, we proudly offer high quality site amenities that help complete any outdoor space. We bring over 25 years of manufacturing experience to the creation of our tables, benches, trash receptacles, ash urns, and specialty products. With our large selection of outdoor amenities, you'll find a design that perfectly complements your space and a piece of craftsmanship that will last.


 $\mathrm{o}8$ quick ship

10 PICNIC TABLES

34 BENCHES

52 TRASH RECEPTACLES, ASH URN
AND OUTDOOR ACCESSORIES

60 ALL-ALUMINUM COLLECTION AND DOG PARK









NEW!

QUICK SHIP program guide

Our Quick Ship Program offers 52 different products, from tables to trash receptacles, that ship within 5 business days*.

Quick ship orders are limited to quantities of 5 complete units of any of our quick ship items (a trash receptacle with lid, liner, and a mounting option qualifies as one complete unit). A combination of 5 of any quick ship item is also acceptable (5 benches and 5 tables).

Orders must be received by 2:00 p.m. EST to ship within 5 business days. Orders received after 2:00 p.m. EST will be processed the following business day and ship within 5 days of the order processing day.

Orders containing quick ship and non-quick ship items will automatically default to standard production lead times. If 5 day shipping is desired for quick ship items on your order, a separate order must be submitted and additional freight charges will apply.

Quick ship items are **only available with black frames** and in our textured polyethylene coating in the below ten colors.















as Look for this icon throughout our catalog to view qualifying quick ship items. In a hurry? A sample of quick ship items can be viewed at the right.

TERMS AND CONDITIONS A \$50.00 per day storage fee may apply for untimely third party pick-ups. Any canceled orders are subject to a 25% cancellation fee and a 15% restocking fee. Customization is not available on quick ship orders.

*excluding holidays

Sample Quick Ship Products

PORTABLE TABLES	Product No.
46" Round UltraLeisure™	T46ULRACS-POLY
46" Square UltraLeisure™	T46UL-POLY
46" Wheelchair Accessible Square UltraLeisure™ with Three Seats	T46UL-3ADA-POLY
6' and 8' Rectangular UltraLeisure™	T#UL-POLY
6' and 8' Wheelchair Accessible Rectangular UltraLeisure™	T#ULHDCP-POLY
46" Square UltraLeisure™ Perforated	T46ULPERF-POLY
46" Wheelchair Accessible Square UltraLeisure™ Perforated with Three Seats	T46ULPERF-3ADA-POLY
6' and 8' Rectangular UltraLeisure™ Perforated	T#ULPERF-POLY
8' Wheelchair Accessible Rectangular UltraLeisure™ Perforated	T8ULPERFHDCP-POLY

BENCHES	Product No.
6' or 8' UltraLeisure™ without Back	B#UL-POLY
6' or 8' UltraLeisure™ with Back	B#WBUL-POLY
6' or 8' UltraLeisure™ Perforated without Back	B#ULPERF-POLY
6' or 8' UltraLeisure™ Perforated with Back	B#WBULPERF-POLY

Portable, surface, and inground mounting options are available for benches.

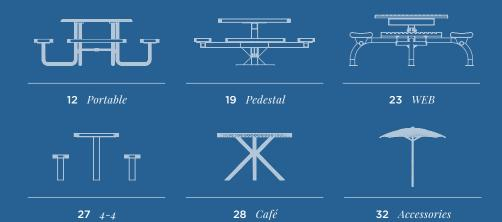
TRASH RECEPTACLES	Product No.
32 Gallon Standard Receptacle	TR32
Black Plastic Liner	LINER 32-Black
Black 32 Gallon Plastic Dome Top	DOME32 Black
Black Mounting Stands*	TR-ING-Black, TR-SM-Black
BIKE LOOPS	Product No.
Black Standard Bike Loop	BIKELOOPING-Black, BIKELOOPSM-Black


QS Look for this icon throughout our catalog to *view all* qualifying quick ship items and for complete part number ordering instructions.



TABLES designed with style

With our assortment of frame styles, table shapes, metal designs, accessories, and colors, a site furnishing as unique as your space is well within reach. From Portable tables for your educational facility to Café tables for your restaurant's outdoor pation you'll surely find a table that fits your peeds. Browse by frame styles below.





Rectangular Portable COLLECTION

FRAME STYLES IN THIS COLLECTION



Rectangular Portable Table 11 STYLES | 4 LENGTHS



& Accessible Rectangular Portable Table 11 STYLES | 2 LENGTHS



Rectangular Portable Utility Table 8 STYLES | 4 LENGTHS

Rectangular Portable Table

Product No.	Lengths
T#RC	4', 6'*, 8'*, 10'
T#PERF	6', 8'
T#INNV	4', 6', 8', 10'
T#INF	4', 6', 8', 10'
T#INFINNV	4', 6', 8', 10'
T#ROLL	4', 6', 8'
T#INNVROLL	4', 6', 8'
T#UL	4', 6', 8'
T#ULPERF	6', 8'
T#L	6', 8'
T#PP	4', 6', 8'
	T#RC T#PERF T#INNV T#INF T#INFINNV T#ROLL T#INNVROLL T#UL T#UL T#UL

Rectangular Portable Table with Seat Backs: Add "WB" to end of product number. Only available for lengths/styles marked with asterisk (*).

Accessible Rectangular Portable Table 🐁

Accessible tables require mounting clamp or in-ground post kit for added stability.

	Product No.	Lengths
Regal*	T#RCHDCP	6', 8'*
Perforated*	T#PERFHDCP	6', 8'*
Innovated*	T#INNVHDCP	6', 8'*
Infinity*	T#INFHDCP	6', 8'*
Infinity Innovated*	T#INFINNVHDCP	6', 8'*
Rolled	T#ROLLHDCP	6', 8'
Innovated Rolled*	T#INNVROLLHDCP	6', 8'*
UltraLeisure™* 🚳	T#ULHDCP	8'*
UltraLeisure™ Perforated*	3 T#ULPERFHDCP	8'*
L Series*	T#LHDCP	8'*
Plasti-Plank*	T#PPHDCP	6', 8'*

Accessible Portable Table with Centered Seats: Add "ALT" to end of product number. Only available for lengths/styles marked with asterisk (*).

Utility Rectangular Portable Table

	Product No.	Lengths
Regal	T#UP	4', 6', 8', 10'
Perforated	T#PERFUP	6', 8'
Innovated	T#INNVUP	4', 6', 8', 10'
Infinity	T#INFUP	4', 6', 8', 10'
Infinity Innovated	T#INFINNVUP	4', 6', 8', 10'
Rolled	T#ROLLUP	4', 6'
Innovated Rolled	T#INNVROLLUP	4', 6', 8'
Plasti-Plank	T#PPUP	4', 6', 8'


ORDERING: Please replace (#) in product number with length desired (T4RC).


SURFACE MOUNTING: Optional pre-drilled surface mount holes available. Additional charge will apply.

UMBRELLAS: Umbrella hole may be added to above tables at no additional charge (some exceptions apply).



Plasti-Plank only available in our textured polyethylene coating.





Square Portable COLLECTION

FRAME STYLES IN THIS COLLECTION



Square Portable Table 6 STYLES | 3 SEAT QUANTITIES



Heavy Duty Square Portable Table 3 STYLES | 3 SEAT QUANTITIES



Accessible Square Portable Table
5 STYLES | 2 SEAT QUANTITIES

Square Portable Table

	Product No.	Seats
Regal*	T46RC	2, 3, 4*
Perforated	T46PERF	2, 3, 4
UltraLeisure™ 🚭	T46UL	3, 4
UltraLeisure™ Perforated ©	T46ULPERF	3, 4
L Series	T46L	3, 4
Classic	T46CLASS	2, 3, 4

Square Portable Table with Seat Backs: Add "WB" to end of product number. Only available for lengths/styles marked with asterisk (*).

Heavy Duty Square Portable Table

	Product No.	Seats
Regal	T46RCHVY	2, 3, 4
Perforated	T46PERFHVY	2, 3, 4
Classic	T46CLASSHVY	2, 3, 4

Accessible Square Portable Table 🐁

Classic

	Product No.	Seats
Regal	T46RC-#ADA	2, 3
UltraLeisure™ 🚥	T46UL-3ADA	3
UltraLeisure™ Perforated @	T46ULPERF-3ADA	3
L Series	T46L-3ADA	3

T46CLASS-#ADA

Heavy Duty Accessible Square Portable Table 💃

	Product No.	Seats
Regal	T46RCHVY-#ADA	2, 3
Classic	T46CLASSHVY-#ADA	2, 3

ORDERING: When ordering a 2 or 3 seat standard table, please add (-#) to end of product number, replacing (#) with seat quantity desired (T46UL-2). When ordering an accessible table, please replace (#) in product number with seat quantity desired (T46UL-3ADA)

SURFACE MOUNTING: Optional pre-drilled surface mount holes available. Additional charge will apply.

UMBRELLAS: Square tables come standard with an umbrella hole. **COLOR AND METAL OPTIONS:** Please refer to page 76.

Octagon Portable

FRAME STYLES IN THIS COLLECTION



Octagon Portable Table
6 STYLES | 3 SEAT QUANTITIES



Heavy Duty Octagon Portable Table
4 STYLES | 3 SEAT QUANTITIES



Accessible Octagon Portable Table
4 STYLES | 2 SEAT QUANTITIES

Octagon Portable Table

	Product No.	Seats
Regal*	T46OCT	4
Perforated	T46OCTPERF	4
Innovated	T46INNV	2, 3, 4
Infinity	T46INF	2, 3, 4
Infinity Innovated	T46INFINNV	2, 3, 4
Rolled	T46OCTROLL	2, 3, 4

Rectangular Portable Table with Seat Backs: Add "WB" to end of product number. Only available for styles marked with asterisk (*).

Heavy Duty Octagon Portable Table

	Product No.	Seats
Innovated	T46INNVHVY	2, 3, 4
Infinity	T46INFHVY	2, 3, 4
Infinity Innovated	T46INFINNVHVY	2, 3, 4
Rolled	T46OCTROLLHVY	2, 3, 4

Accessible Octagon Portable Table 🐧

	Product No.	Seats
Innovated	T46INNV-#ADA	2, 3
Infinity	T46INF-#ADA	2, 3
Infinity Innovated	T46INFINNV-#ADA	2, 3
Rolled	T460CTROLL-#ADA	2, 3


Heavy Duty Accessible Octagon Portable Table 💃

	Product No.	Seats
Innovated	T46INNVHVY-#ADA	2, 3
Infinity	T46INFHVY-#ADA	2, 3
Infinity Innovated	T46INFINNVHVY-#ADA	2, 3
Rolled	T46OCTROLL-HVY#ADA	2, 3

ORDERING: When ordering a 2 or 3 seat standard table, please add (-#) to end of product number, replacing (#) with seat quantity desired (T46INF-2). When ordering an accessible table, please replace (#) in product number with seat quantity desired (T46UL-3ADA).

SURFACE MOUNTING: Optional pre-drilled surface mount holes available. Additional charge will apply.

UMBRELLAS: Octagon tables come standard with an umbrella hole. **COLOR AND METAL OPTIONS:** Please refer to page 76.





Round Portable COLLECTION

FRAME STYLES IN THIS COLLECTION



Round Portable Table

The 46" Round Portable Table is available in 4 design styles. Our standard table features 4 attached seats. A 2 seat and 3 seat option is available. When ordering these two options, please add (-#) to end of product number, replacing (#) with seat quantity desired (T46RACS-2).

	Product No.	Seats
Regal	T46RACS	2, 3, 4
L Series	T46LRACS	3, 4
Innovated	T46RACSINNV	3, 4
UltraLeisure™ 🚳	T46ULRACS	2, 3, 4



Round Portable Table with Solid Top

The 46" Round Portable Table with Solid Top is available in 1 design style. Our standard table features 4 attached seats. A 2 seat and 3 seat option is available. When ordering these two options, please add (-#) to end of product number, replacing (#) with seat quantity desired (TS46RACS-2).

	Product No.	Seats
Ponal	TSA6DACS	2 3 1

SURFACE MOUNTING: Optional pre-drilled surface mount holes available. Additional charge will apply. **UMBRELLAS:** Round tables come standard with an umbrella hole.



Solid top tables are only available in our textured polyethylene coating.



FRAME STYLES IN THIS COLLECTION



Rectangular Pedestal Table

The Rectangular Pedestal Table is available in 9 design styles and is available in a 6' and 8' option. When ordering, please replace (#) in product number with length desired (T6RCPED). For 8' tables, please add (DBL) after metal style (T8RCDBLPED).

	Product No.	Lengths
Regal	T#RCPED	6', 8'
Perforated	T#PERFPED	6', 8'
Innovated	T#INNVPED	6', 8'
Infinity	T#INFPED	6', 8'
Infinity Innovated	T#INFINNVPED	6', 8'
Rolled	T#ROLLPED	6'
Innovated Rolled	T#INNVROLLPED	6', 8'
UltraLeisure™	T#ULPED	6'
UltraLeisure™ Perforated	T#ULPERFPED	6'




& Accessible Rectangular Pedestal Table

The Accessible Rectangular Pedestal Table is available in 7 design styles and is available in a 6' and 8' option. When ordering, please replace (#) in product number with length desired (T6RCPEDHDCP). For 8' tables, please add (DBL) after metal style (T8RCDBLPEDHDCP).

	Product No.	Lengths
Regal	T#RCPEDHDCP	6', 8'
Perforated	T#PERFPEDHDCP	6', 8'
Innovated	T#INNVPEDHDCP	6', 8'
Infinity	T#INFPEDHDCP	6', 8'
Infinity Innovated	T#INFINNVPEDHDCP	6', 8'
Rolled	T#ROLLPEDHDCP	6'
Innovated Rolled	T#INNVROLLPEDHDCP	6', 8'

*For mounting options, please add the appropriate suffix to the end of each product number using this key: S = INGROUND MOUNT SM = SURFACE MOUNT

www.srpsiteamenities.com | 19 **18** | www.srpsiteamenities.com



Square Pedestal Table

COLLECTION

FRAME STYLES IN THIS COLLECTION



Square Pedestal Table

The Square Pedestal Table is available in 3 design styles and 3 table sizes. Our standard table features 4 attached seats. A 2 seat and 3 seat option is available. When ordering these two options, please add (-#) to end of product number, replacing single (#) with seat quantity desired (T##RCPED-2). Replace double (##) with table size desired (T46RCPED-2). Portable, surface, and inground mounting is available. Portable only available for 46" tables with 3 and 4 spats

3 and 4 seats.			
	Product No.	Table Size	Seats
Regal	T##PED	36", 40"	2, 3, 4
Regal	T##RCPED	46" Only	2, 3, 4
Perforated	T46PERFPED	46" Only	2, 3, 4
Classic	T46CLASSPED	46" Only	2, 3, 4



& Accessible Square Pedestal Table

The Accessible Square Pedestal Table is available in 2 design styles and available in a 2 seat and 3 seat option. When ordering, please replace (#) with seat quantity desired (T46RCPED-2ADA). Portable, surface, and inground mounting is available. Portable only available for tables with 3 seats.

	Product No.	Seats
Regal	T46RCPED-#ADA	2, 3
Classic	T46CLASSPED-#ADA	2, 3

*For mounting options for a standard table, please add the appropriate suffix to the end of each product number using the key below. For accessible tables, please add the appropriate letter after seat quantity desired to product number using this key: POR = PORTABLE S = INGROUND MOUNT SM = SURFACE MOUNT

Octagon Pedestal Table

COLLECTION

FRAME STYLES IN THIS COLLECTION



Octagon Pedestal Table

The Octagon Pedestal Table is available in 4 design styles and available in a 2, 3, and 4 seat option. When ordering, please replace (#) in product number with seat quantity desired (T46INNVPED-2). Portable, surface, and inground mounting is available. Portable only available for 3 and 4 seat option.

	Product No.	Seats	
Innovated	T46INNVPED-#	2, 3, 4	
Infinity	T46INFPED-#	2, 3, 4	
Infinity Innovated	T46INFINNVPED-#	2, 3, 4	
Rolled	T460CTROLLPED-#	2, 3, 4	



& Accessible Octagon Pedestal Table

The Accessible Octagon Pedestal Table is available in 4 design styles and available in a 2 and 3 seat option. When ordering, please replace (#) in product number with seat quantity desired (T46INNVPED-2ADA). Portable, surface, and inground mounting is available. Portable only available for 3 seat option.

	Product No.	Seats
Innovated	T46INNVPED-#ADA	2, 3
Infinity	T46INFPED-#ADA	2, 3
Infinity Innovated	T46INFINNVPED-#ADA	2, 3
Rolled	T46OCTROLLPED-#ADA	2, 3

*For mounting options, please add the appropriate letter after the (-) and seat quantity desired in each product number using this key: POR = PORTABLE S = INGROUND MOUNT SM = SURFACE MOUNT

www.srpsiteamenities.com | 21 20 | www.srpsiteamenities.com



Round Pedestal

COLLECTION

FRAME STYLES IN THIS COLLECTION



Round Pedestal Table

The Round Pedestal Table's standard design features 4 attached seats. A 2 seat and 3 seat option is available. When ordering these two options, please add (-#) to end of product number, replacing (#) with seat quantity desired (T46RACSPED-2). Available in portable, surface, or inground mount.

	Product No.	Seats
Regal	T46RACSPED	2, 3, 4



Round Pedestal Table with Solid Top

The Round Pedestal Table with Solid Top's standard design features 4 attached seats. A 2 seat and 3 seat option is available. When ordering these two options, please add (-#) to end of product number, replacing (#) with seat quantity desired (TS46RACSPED-2). Available in portable, surface, or inground mount.

	Product No.	Seats
Regal	TS46RACSPED	2, 3, 4

*For mounting options, please add the appropriate suffix to the end of each product number using this key: S = INGROUND MOUNT SM = SURFACE MOUNT POR = PORTABLE Solid top tables are only available in our textured polyethylene coating. Please see page 76 for color options.

Rectangular WEB Table

COLLECTION

FRAME STYLES IN THIS COLLECTION





Rectangular WEB Table

The Rectangular WEB Table is available in 4 design styles and 1 length. Portable, surface, and inground mounting is available. The table frame is recessed for wheelchair accessibility.

	Product No.	Lengths	
Regal	T8WEB	8' Only	
Innovated	T8WEBINNV	8' Only	
Infinity	T8WEBINF	8' Only	
Infinity Innovated	T8WEBINFINNV	8' Only	



*For mounting options please add the appropriate suffix to the end of each product number using this key: P = PORTABLE S = INGROUND MOUNT SM = SURFACE MOUNT

www.srpsiteamenities.com | 23 **22** | www.srpsiteamenities.com



Square WEB Table

COLLECTION

FRAME STYLES IN THIS COLLECTION



Square WEB Table

The Square WEB Table is available in 3 design styles and available in a 3 or 4 seat option. When ordering, please replace (#) in product number with seat quantity desired (T46WEB-3). Portable/surface and inground mounting is available.

	Product No.	Seats
Regal	T46WEB-#	3, 4
Perforated	T46WEBPERF-#	3, 4
Classic	T46WEBCLASS-#	3, 4



Accessible Square WEB Table

The Accessible Square WEB Table is available in 2 design styles and available in a 3 seat option. Portable/surface and inground mounting is available.

	Product No.	Seats
Regal	T46WEB-3ADA	3
Classic	T46WEBCLASS-3ADA	3

*For mounting options for **standard table**, please add the appropriate suffix to the end of each product number. For an **accessible table**, please add the appropriate letter after seat quantity desired to product number. **S = INGROUND MOUNT PSM = PORTABLE/SURFACE MOUNT**

Octagon WEB Table

FRAME STYLES IN THIS COLLECTION



Octagon WEB Table

The Octagon WEB Table is available in 6 design styles and available in a 3 or 4 seat option. Our standard table features 4 attached seats. A 3 seat option is available. When ordering this option, please add (-3) to end of product number. Portable, surface, and inground mounting is available. Portable only available for tables with 4 seats.

	Product No.	Seats
Regal	T46WEBOCT	3, 4
Perforated	T46WEBOCTPERF	3, 4
Innovated	T46WEBINNV	3, 4
Infinity	T46WEBINF	3, 4
Infinity Innovated	T46WEBINFINNV	3, 4
Rolled	T46WEBOCTROLL	3, 4



& Accessible Octagon WEB Table

The Accessible Octagon WEB Table is available in 6 design styles and available in a 3 seat option. Surface and inground mounting is available.

	Product No.	Seats
Regal	T46WEBOCT-3ADA	3
Perforated	T46WEBOCTPERF-3ADA	3
Innovated	T46WEBINNV-3ADA	3
Infinity	T46WEBINF-3ADA	3
Infinity Innovated	T46WEBINFINNV-3ADA	3
Rolled	T46WEBOCTROLL-3ADA	3

*For mounting options for a **standard table**, please add the appropriate suffix to the end of each product number. For **accessible tables**, please add the appropriate letter after seat quantity desired to product number. P = PORTABLE S = INGROUND MOUNT SM = SURFACE MOUNT



Round WEB Table

COLLECTION

FRAME STYLES IN THIS COLLECTION



Round WEB Table

The Round WEB Table's standard design features 4 attached seats. A 3 seat option is available. When ordering this option, please add (-3) to end of product number. Available in portable, surface, and inground mounting. Portable only available for 4 seat option.

	Product No.	Seats
Regal	T46WEBRACS	3, 4



Round WEB Table with Solid Top

The Round WEB Table with Solid Top's standard design features 4 attached seats. A 3 seat option is available. When ordering this option, please add (-3) to end of product number. Available in portable, surface, and inground mounting. Portable only available for 4 seat option.

	Product No.	Seats
Regal	TS46WEBRACS	3, 4

*For mounting options, please add the appropriate suffix to the end of each product number using this key: P = PORTABLE S = INGROUND MOUNT SM = SURFACE MOUNT Solid top tables are only available in our textured polyethylene coating. Please see page 76 for color options.

4-4 Table COLLECTION

FRAME STYLES IN THIS COLLECTION



4-4 Table

The 4-4 Table is available in 7 design styles and is available in a 6', 8' and 10' option. When ordering, please replace (#) in product number with length desired (T6RC4-4).

	Product No.	Lengths	
Regal	T#RC4-4	6', 8', 10'	
Perforated	T#PERF4-4	6', 8'	
Innovated	T#INNV4-4	6', 8', 10'	
Infinity	T#INF4-4	6', 8', 10'	
Infinity Innovated	T#INFINNV4-4	6', 8', 10'	
Rolled	T#ROLL4-4	6'	
Innovated Rolled	T#INNVROLL4-4	6', 8'	




Accessible 4-4 Table

The Accessible 4-4 Table is available in 6 design styles and is available in a 6', 8' and 10' option. When ordering, please replace (#) in product number with length desired (T6RCHDCP4-4).

	Product No.	Lengths
Regal	T#RCHDCP4-4	6', 8'
Innovated	T#INNVHDCP4-4	6', 8', 10'
Infinity	T#INFHDCP4-4	6', 8', 10'
Infinity Innovated	T#INFINNVHDCP4-4	6', 8', 10'
Rolled	T#ROLLHDCP4-4	6'
Innovated Rolled	T#INNVROLLHDCP4-4	6', 8'

*For mounting options, please add the appropriate suffix to the end of each product number using this key: S = INGROUND MOUNT SM = SURFACE MOUNT



Café Table

FRAME STYLES IN THIS COLLECTION



Coffee Tables
2 STYLES | 1 SIZE



Utility Café Tables
4 STYLES | 5 SIZES



Café Chairs 5 STYLES

Coffee Tables

	Product No.	Size	
NEW! Regal	T46RC-CT	46" Only	
NEW! Classic	T46CLASS-CT	46" Only	

Utility Café Tables

	Product No.	Size
Standard Round	T##ROUND	30", 36", 42", 48"
Round Bar Height Pedestal*	T##CAFE	30", 36″
Round Innovated	T42ROUNDINNV	42" Only
Square Patio	T40PATIO	40" Only

Café Chairs

	Product No.
Standard Chair	CSTACK
Modern Chair	CSTACKMODERN
Innovated Chair	CSTACKINNV
NEW! Bar Height Chair	BARSTOOL
NEW! Metro Chair	CMETRO

ORDERING: When ordering a Café Table, please replace (#) in product number with size desired (T36CAFE).

MOUNTING: Surface and inground mounting options only available for those products marked with an asterisk (*). For these specific products, please add the appropriate suffix to the end of each product number using this key: **S = INGROUND MOUNT SM = SURFACE MOUNT**

UMBRELLAS: Some tables come standard with an umbrella hole. Ask your representative for more information.

COLOR AND METAL OPTIONS: Please refer to page 76.







Specialty Table

TABLE STYLES IN THIS COLLECTION



Children's Tables



Tables with Shade 2 SIZES



Custom Logo or Design Tables

Children's Tables

Children's tables are perfect for child cares or elementary schools as they are closer to the ground and provide the perfect height for children. Any of our standard rectangular, square, octagon, or round portable tables are available in this size. Add "-ELEM" to the end of any of the above tables. Some sample product numbers are below.

	Product No.
Regal Rectangular Table	T6RC-ELEM
Perforated Square Table	T46PERF-ELEM
Innovated Octagon Table	T46INNV-ELEM
UltraLeisure™ Round Table	T46ULRACS-ELEM

Tables with Shade

Table shades are available for all 6' and 8' tables in your choice of surface or in-ground mount. Tables are not included.

	Product No.
NEW! Shade for 6' Table	STS765XX
NEW! Shade for 8' Table	STS7685XX

ORDERING: When ordering, please replace (XX) with mounting option desired using the key below.

IG = INGROUND MOUNT SM = SURFACE MOUNT

Custom Logo or Design Tables

Custom logo or design tables are a great way to parade your brand and leave a visual impression on your guests. Add images of a gorilla for a zoo or add a logo for a table placed outside a park's concession area. We offer **COMPLIMENTARY LETTERING** for simple lettering from our selection of fonts. For more intricate designs, a one-time logo set-up fee applies.

COLOR AND METAL OPTIONS: Please refer to page 76.



Table Accessories MOUNTING, SHADE, AND ANTI-VANDALISM ACCESSORIES



Inground Post

The steel finish Inground Post pairs with our portable tables to allow for inground mounting. Sold as a set of two. Powder coated post, pictured above, available at an upcharge.

Product No.: INGRDPOST



Patio Style Umbrella

The Patio Style umbrella is available in 7.5' diameter with your choice of steel (ST) or fiberglass (FG) frame. Both frame styles feature a crank lift with tilt frame. Colors and fabric choices dependent upon frame style.

Product No.: 7.5UMB-PATIO-ST and 7.5UMB-PATIO-FG



Umbrella Stand

Our 16" diameter umbrella stand is filled with concrete and helps to hold your umbrella in place. Available in white (WH) or black (BK).

Product No.: UMB-BASE-WH or UMB-BASE-BK



Surface Mount Clamp

The steel finish Surface Mount Clamp pairs with our portable tables to allow for surface mounting. Sold as a set of two. Powder coated clamp, pictured above, available at an upcharge (add -PC to product number).

Product No.: CLAMP-SET



Surface Mount Covers

The aluminum Large and Small Surface Mount Covers hide mounting plates and are powder coated to match your frame. Sold as a set of two and are two pieces for easier retrofitting.

Product No.: SMALL_SURF_CVR_SET (2 %") and LARGE_SURF_CVR_SET (2 %")



Market Umbrella

The Market Style umbrella is available in 7.5' or 9' diameter with a fiberglass frame. This umbrella features a heavy gauge pulley system and your choice of frame and 9 oz. fabric colors.

Product No.: 7.5UMB-MRKT-FG and 9.0UMB-MRKT-FG



UBrace™ Anchor

Our aluminum UBrace™ Anchor attaches to your table and secures your umbrella in place.

Product No.: UBRACE



Antivandalism Bar

Our Antivandalism Bar is specifically designed to prevent any damage to our accessible tables.


Product No.: AVBAR



Sleep Seat and Sleep Top

Our Sleep Seat and Sleep Top inhibits sleeping on table seats and table tops.

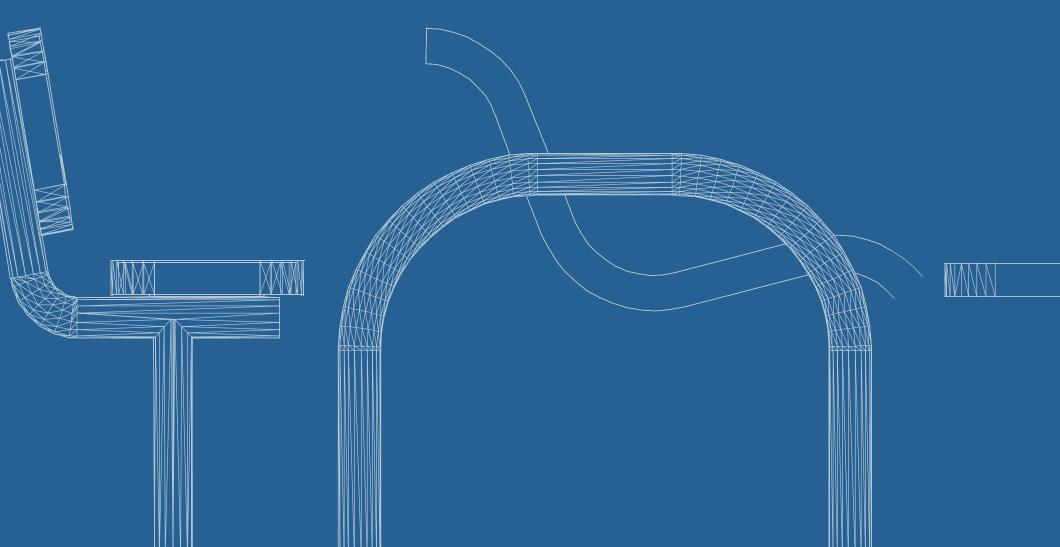
Product No.: SLEEPSEAT and SLEEPTOP



BENCHES designed for comfort

We know that our benches provide a *comfortable* place to rest for mothers, teachers, athletes, and children, which is why we designed our many different style benches with you in mind. With *nine different frame styles* and the option to customize your bench, we are confident you'll find the bench you're looking for.





Standard Bench

FRAME STYLES IN THIS COLLECTION



Standard Bench with Back
12 STYLES | 5 LENGTHS



Standard Bench without Back
13 STYLES | 5 LENGTHS



Standard Bench without Back with Deluxe Seats
2 STYLES | 5 LENGTHS

Standard Bench with Back

	Product No.	Lengths
Regal	B#WBRC	4', 6', 8', 10', 15'
Perforated	B#WBPERF	6', 8'
Innovated	B#WBINNV	4', 6', 8', 10', 15'
Infinity	B#WBINF	4', 6', 8', 10', 15'
Infinity Innovated	B#WBINFINNV	4', 6', 8', 10', 15'
Rolled	B#WBROLL	6', 8'
Innovated Rolled	B#WBINNVROLL	4', 6', 8'
Classic Rolled	B#WBCLASSROLL	4', 6', 8'
UltraLeisure™ 🊳	B#WBUL	6', 8'
UltraLeisure™ Perforated ©	B#WBULPERF	6', 8'
L Series	B#WBL	6', 8'
Plasti-Plank	B#WBPP	4', 6', 8'

Standard Bench without Back

	Product No.	Lengths
Regal*	B#RC	4', 6', 8', 10', 15'
Perforated	B#PERF	6', 8'
Innovated*	B#INNV	4', 6', 8', 10', 15'
Infinity	B#INF	4', 6', 8', 10', 15'
Infinity Innovated	B#INFINNV	4', 6', 8', 10', 15'
Rolled	B#ROLL	6', 8'
Innovated Rolled	B#INNVROLL	4', 6', 8'
Classic Rolled	B#CLASSROLL	4', 6', 8'
UltraLeisure™ @	B#UL	6', 8'
UltraLeisure™ Perforated @	B#ULPERF	6', 8'
L Series	B#L	6', 8'
Slatted	B#SLAT	6', 8'
Plasti-Plank	B#PP	4', 6', 8'

Standard Bench without Back with Deluxe (15*) Seats: Add "PLAYER" after desired length in product number (B6PLAYERRC). Only available for styles marked with asterisk (*).

ORDERING: Please replace (#) in product number with length desired (B4RC). For mounting options, please add the appropriate suffix to the end of each product number using this key:

P = PORTABLE S = INGROUND MOUNT SM = SURFACE MOUNT

Plasti-Plank only available in our textured polyethylene coating.







4-4 Bench

FRAME STYLES IN THIS COLLECTION



Standard 4-4 Bench

The Standard 4-4 Bench is available in 5 design styles and available in a 6' and 8' option. When ordering, please replace (#) in product number with length desired (B6WBRC4-4). Available in surface or inground mount.*

	Product No.	Lengths
Regal	B#WBRC4-4	6', 8'
Perforated	B#WBPERF4-4	6', 8'
Innovated	B#WBINNV4-4	6', 8'
Infinity	B#WBINF4-4	6', 8'
Infinity Innovated	B#WBINFINNV4-4	6', 8'



Double 4-4 Bench

The Double 4-4 Bench is available in 5 design styles and available in a 6' and 8' option. When ordering, please replace (#) in product number with length desired (B6WBRCD4-4). Available in surface or inground mount.*

	Product No.	Lengths
Regal	B#WBRCD4-4	6', 8'
Perforated	B#WBPERFD4-4	6', 8'
Innovated	B#WBINNVD4-4	6', 8'
Infinity	B#WBINFD4-4	6', 8'
Infinity Innovated	B#WBINFINNVD4-4	6', 8'

*For mounting options, please add the appropriate suffix to the end of each product number using this key: S = INGROUND MOUNT SM = SURFACE MOUNT

Geometric Bench

FRAME STYLES IN THIS COLLECTION



Square Geometric Bench


The Square Geometric Bench is available in a 60", 72", 84", and 96" option.

When ordering, please replace (#) in product number with dimensions desired (GBS60). Available in surface or inground mount.*

	Product No.	Lengths
Square Geometric	GBS##	60", 72", 84", 96"



*For mounting options, please add the appropriate suffix to the end of each product number using this key: **S = INGROUND MOUNT SM = SURFACE MOUNT**



Classic Bench

STYLES IN THIS COLLECTION



Standard Classic Bench

The Standard Classic Bench is available in a 4', 5', and 6' option. An "Add-On" style is also available. When ordering, please replace (#) in product number with length desired (B4WBCLASSIC). Comes standard as portable and surface mount with pre-drilled holes.

	Product No.	Lengths
Standard	B#WBCLASSIC	4', 5', 6'
Standard Add-On	B#WBCLASSIC-ADDON	4', 5', 6'



Villa Classic Bench

The Villa Classic Bench is available in a 4' and 6' option. An "Add-On" style is also available. When ordering, please replace (#) in product number with length desired (B4WBVILLAEX). Comes standard as portable and surface mount with pre-drilled holes.

	Product No.	Lengths
Villa Classic	B#WBVILLAEX	4', 6'
Villa Classic Add-On	B#WBVILLAEX-ADDON	4', 6'

Downtown Bench

STYLES IN THIS COLLECTION



Downtown Bench with Back

The Downtown Bench with Back is available in 2 design styles and available in a 2 or 3 seat option. When ordering, please replace (#) in product number with seat quantity desired (BWBDTS2). Available in portable, surface, or inground

	Product No.	Seats	
Standard	BWBDTS#	2, 3	
Classic	BWBDTCLASSS#	2, 3	



Downtown Bench without Back

The Downtown Bench without Back is available in 2 design styles and available in a 2 or 3 seat option. When ordering, please replace (#) in product number with seat quantity desired (BWBDTS2). Available in portable, surface, or inground mount.*

		Product No.	Seats
9	Standard	BDTS#	2, 3
(Classic	BDTCLASSS#	2, 3

*For mounting options, please add the appropriate suffix to the end of each product number using this key: P = PORTABLE S = INGROUND MOUNT SM = SURFACE MOUNT

Market Inspiration EDUCATION Horizontal Strap Casino Bench | B6WBHORZCASINO 42 | www.srpsiteamenities.com

Casino Bench COLLECTION

FRAME STYLES IN THIS COLLECTION



Classic Casino Bench 2 LENGTHS



Modern Casino Bench 2 LENGTHS



Villa Casino Bench 2 LENGTHS



Horizontal Strap Casino Bench 1 LENGTH

Classic Casino Bench

	Product No.	Lengths
Classic	B#WBCLASSCASINO	4', 6'
Modern	B#WBMODCASINO	4', 6'
Villa	B#WBVILLACASINO	4', 6'
NEW! Horizontal Strap	B#WBHORZCASINO	6'

ORDERING: When ordering, please replace (#) in product number with length desired (B6WBCLASSCASINO).

SURFACE MOUNTING: Bench frame comes standard with predrilled ½" diameter surface mount holes.

COLOR AND METAL OPTIONS: Please refer to page 76.

COMPLETE your SPACE





PAGE 55



Metro Bench

COLLECTION

FRAME STYLE IN THIS COLLECTION



Metro Bench

The Metro Bench, a solid one-piece design that requires no assembly or hardware, is available in a 4' and 6' option. When ordering, please replace (#) in product number with length desired (B4WBMETRO). Bench includes portable and surface mounting options.

 Product No.
 Lengths

 Metro
 B#WBMETRO
 4', 6'



Metro Chair

The Metro Chair, a solid one-piece design that requires no assembly or hardware, is a great pairing to our Metro Bench. Create an outdoor lounging area by pairing a Metro Bench with two Metro Chairs and a Classic Coffee table, as seen on page 29!

Product No.

NEW! Metro ChairCMETRO

Wingline Bench

COLLECTION

STYLES IN THIS COLLECTION



Standard Wingline Bench

The Standard Wingline Bench is available in a 4' and 6' option. When ordering, please replace (#) in product number with length desired (B4WBWINGLINE). Available in portable, surface, and inground mount.*

	Product No.	Lengths
ndard	D#W/DW/INIGI INIE	1' 6'



Classic Wingline Bench

The Classic Wingline Bench is available in a 4' and 6' option. When ordering, please replace (#) in product number with length desired (B4WBCLASSICWINGLINE). Available in portable, surface, and inground mount.*

Product No. Lengths
Classic B#WBCLASSICWINGLINE 4', 6'

Metro Benches are only available in our textured polyethylene coating.

^{*}For mounting options, please add the appropriate suffix to the end of each product number using this key: P = PORTABLE S = INGROUND MOUNT SM = SURFACE MOUNT

Modern Bench COLLECTION

STYLES IN THIS COLLECTION



Standard Modern Bench with Back 2 OPTIONS | 2 LENGTHS



Standard Modern Bench without Back 2 OPTIONS | 2 LENGTHS



Classic Modern Bench with Back 2 OPTIONS | 2 LENGTHS



Classic Modern Bench without Back 2 OPTIONS | 2 LENGTHS

Standard Modern Bench with Back

	Product No.	Lengths
Standard	B#WBMODERN	4', 6'
Standard Add-On	B#WBMODERN-ADDON	4', 6'

Standard Modern Bench without Back

	Product No.	Lengths
Standard	B#MODERN	4', 6'
Standard Add-On	B#MODERN-ADDON	4', 6'

Classic Modern Bench with Back

	Product No.	Lengths
Classic Modern	B#WBMODCLASS	4', 6'
Classic Modern Add-On	B#WBMODCLASS-ADDON	4', 6'

Classic Modern Bench without Back

	Product No.	Lengths
Classic Modern	B#MODCLASS	4', 6'
Classic Modern Add-On	B#MODCLASS-ADDON	4', 6'

ADD-ON BENCHES: Our "Add-On" benches are a seamless extension of our Modern benches. See image to the right for

ORDERING: For mounting options for normal benches, please add the appropriate suffix to the end of each product number using the key below. For mounting options for "Add-On" benches, add mounting abbreviation before dash (-) in product number.

PSM = PORTABLE OR SURFACE MOUNT S = INGROUND MOUNT


COMPLETE your SPACE





PAGE 55





Specialty Bench COLLECTION

INSPIRING IDEAS FOR YOUR SPACE



Custom Logo or Design Benches ADD YOUR OWN LOGO OR DESIGN



Buddy Bench 5 STYLES



Ad Bench



Children's Bench

Custom Logo or Design Benches

Custom logo or design benches are a great way to flaunt your brand and leave a visual impression on your guests. Add images of a gorilla for a zoo or add a logo for a bench placed outside a business. We offer **COMPLIMENTARY LETTERING** for simple lettering from our selection of fonts. For more intricate designs, a one-time logo set-up fee applies. As a design option, colored back plates are available for an additional charge and allow your design to pop.

Buddy Bench

The Buddy Bench encourages inclusion on the playground by signaling to other children that when someone sits down, they need a buddy on the playground. Our Buddy Bench is available in five standard designs and utilizes three base bench styles.

	Base Bench	Product Suffix
Standard	Standard Perforated	-STDBLOCK
All Smiles	Standard Perforated	-ALLSMILES
Helping Hands	Standard Perforated	-HELPINGHANDS
Kind Kids	Classic	-KINDKIDS
Buddy Bloom	Classic Wingline	-BUDDYBLOOM

Ad Bench

Our Ad Bench is a great addition to any sidewalk or city street. The bench provides space for an insertable graphic, which is provided by the customer, to showcase your brand or a great opportunity to rent the ad space out to other businesses.

Product	No.
---------	-----

NEW! Ad Bench B6WBADVMODCLASS

Children's Bench

Children's benches are perfect for child cares or elementary schools as they are closer to the ground and provide the perfect height for children. Any of Standard Benches are available in this size by adding "-ELEM" to the end of any of the product numbers. Some sample product numbers are below.

	Product No.
Regal Bench with Back	B#WBRC-ELEM
Perforated Bench without Back	B#PERF-ELEM

Specialty Bench

INSPIRING IDEAS FOR YOUR SPACE



Swing Bench
2 STYLES | 2 LENGTHS



Swing Bench

	Product No.	Lengths
Modern	B#WBMODSWING	4', 6'
Classic	B#WBCLASSSWING	4', 6'

ORDERING: Please replace (#) in product number with length desired (B4WBMODSWING).

Bench Shade Attachment

Our bench shade attachment is available for all in-ground and surface mount 6' Standard Benches with Backs. Benches are sold separately.

	Product No.
V! Shade for 6' Bench	STS765BA

Bench Accessories MOUNTING AND ANTI-VANDALISM ACCESSORIES



Sleep Seat

Our Sleep Seat inhibits sleeping on bench seats.

Product No.: SLEEPSEAT



Surface Mount Covers

The aluminum Large and Small Surface Mount Covers hide mounting plates and are powder coated to match your frame. Sold as a set of two and are two pieces for easier retrofitting.

Product No.: SMALL_SURF_CVR_SET (2 %") and LARGE_SURF_CVR_SET (2 %")



TRASH RECEPTACLES, ASH URNS, & OUTDOOR ACCESSORIES

where functionality meets style

Our trash receptacles and ash urns are designed **to perfectly match** our tables and benches. As two of the most important items for outdoor spaces, you'll surely find that **functional pieces** can also be stylish pieces.










54 Trash Receptacles

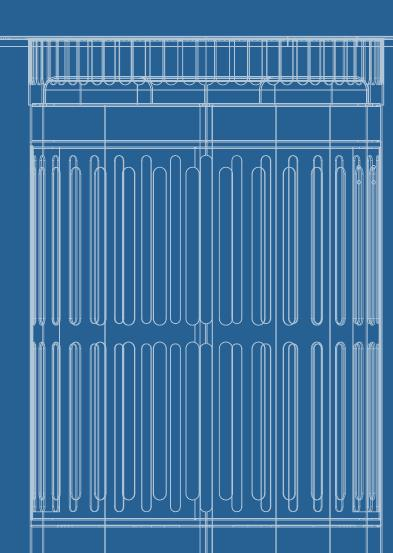
56 Ash Urns

58 Accessories









Market Inspiration PARK & REC TRASH RECEPTACLES Horizontal Strap Trash Receptacle | TR32HORZ **54** | www.srpsiteamenities.com

Trash Receptacle

COLLECTION

STYLES IN THIS COLLECTION



Horizontal Strap Trash Receptacle 2 CAPACITIES



Standard Trash Receptacle 2 STYLES | 3 CAPACITIES



Avenue Expanded Trash Receptacle 2 CAPACITIES



Metro Trash Receptacle 2 CAPACITIES



Perforated Trash Receptacle 2 CAPACITIES



Avenue Perforated Trash Receptacle 2 CAPACITIES



Crown Trash Receptacle 2 CAPACITIES



L Series Trash Receptacle 1 CAPACITY



Classic Trash Receptacle 2 STYLES | 2 CAPACITIES

More options! For more options and product numbers, please turn the page.

Trash Receptacle, Recycling, and Ash Urn COLLECTION

STYLES IN THIS COLLECTION



Custom Logo or Design Trash Receptacles ADD YOUR OWN LOGO OR DESIGN



Recycling Receptacles



Ash Urns 4 STYLES | 1 SIZE

Trash Receptacles

	Product No.	Capacity
NEW! Horizontal Strap	TR##HORZ	22, 32
Metro	TR##METRO	22, 32
Crown	TR##CROWN	22, 32
Standard	TR##	22, 32, 55
Standard Tapered	TR32TAPER	32 Only
Perforated	TR##PERF	22, 32
L Series	TR32L	32 Only
Avenue Expanded	TR##AVENUEEXP	22, 32
Avenue Perforated	TR##AVENUEPERF	22, 32
Standard Classic	TR##CLASSIC	22, 32
Classic Tapered	TR32CLASSICTAPER	32 Only

ORDERING: When ordering, please replace (##) in product number with capacity desired (TR32CROWN).

ACCESSORIES: Tops and liners are not included.

MOUNTING: Surface and inground mounting options are available.



Trash receptacles are only available in our textured polyethylene coating.

Custom Logo or Design Trash Receptacles

Custom logo or design trash receptacles are a great way to show off your brand and leave a visual impression on your guests. We offer **COMPLIMENTARY LETTERING** for simple lettering from our selection of fonts. For more intricate designs, a one-time logo set-up fee applies. Custom trash receptacles are available for most styles. As a design option, colored back plates are available at an additional charge and allow your design to pop.


NEW! Recycling Receptacles

Recycling receptacles are a great way to encourage your guests to recycle. We offer **COMPLIMENTARY DESIGNS** for simple lettering and recycle logos from our selection of fonts and artwork. For more intricate designs, a one-time logo set-up fee applies. Recycling receptacles are available for most styles. As a design option, colored back plates are available at an additional charge and allow your design to pop.

Ash Urns



Ash urns are only available in our textured polyethylene coating.



Receptacle Accessories TOPS, LINERS, AND MOUNTING ACCESSORIES



Dome Top 🚳

Our plastic Dome Top fits all 22 and 32 gallon capacity trash receptacles. Available in black, brown, blue, gray, yellow, red, and beige.

Product No.: DOME32



Steel Dome Top 🚭

Our Steel Dome Top fits all 22 and 32 gallon trash receptacles. This top features a galvanized steel door and is coated in textured polyethylene to match your trash receptacle.

Product No.: DOME32S



Big Top

Our Big Top fits our 55 gallon Standard Trash Receptacle. Available in gray only.

Product No.: BIGTOP



Flat Top 🚳

Our Flat Top fits all 22, 32, and 55 gallon trash receptacles. The standard opening is 8" but a 16" opening is also available. This top is coated to match your trash receptacle.

Product No.: FLATTOP32, FLATTOP32-16, and FLATTOP55



Flat Top with Ash Bonnet

Our Flat Top with Ash Bonnet fits all 22 and 32 gallon trash receptacles.

Product No.: FLATTOPAB32



Flat Top with Rain Bonnet

Our Flat Top with Rain Bonnet fits all 22 and 32 gallon trash receptacles.

Product No.: FLATTOPRB32



Rigid Plastic Liner 🐽

Our Rigid Plastic Liner is available for all 22, 32, and 55 gallon trash receptacles. The 22 and 55 gallon liners are available in gray. The 32 gallon liners are available in black and gray.

Product No.: LINER22, LINER32, and LINER55



Surface Mounting Options 🚳

Surface mount options are available for our TR55, TR, TRTAPER, and TRCROWN. This mounting option is available in our standard powder coat colors.

Product No.: TR-SM-55 (TR55), TR-SM (TR), TR-SM-CT (TRTAPER and TRCROWN)



Inground Mounting Options 🚳

Inground mounting options are available for our TR55, TR, TRTAPER, and TRCROWN. This mounting option is available in our standard powder coat colors.

Product No.: TR-ING-55 (TR55), TR-ING (TR), TR-ING-CT (TRTAPER and TRCROWN)





Bike Loop 🚳

Our Bike Loop is available in surface (SM) or inground (ING) mounting.

Product No.: BIKELOOP-SM and BIKELOOP-ING



NEW! Ring Bollard

Our Ring Bollard is available in surface (SM) or inground (ING) mounting.

Product No.: RINGBOLLARD-SM and RINGBOLLARD-ING



NEW! Horse Shoe

Our Horse Shoe is available in surface (SM) or inground (ING) mounting.

Product No.: HORSESHOE-SM and HORSESHOE-ING



NEW! Bike Post

Our Bike Post is available in surface (SM) or inground (ING) mounting.

Product No.: BIKEPOST-SM and BIKEPOST-ING



NEW! Wave

Our Wave is available for 5, 7, 9, 11 and 13 bikes. Additionally, it's available in surface (SM) or inground (ING) mounting. Ask your sales representative for specific product numbers.

Product No.: MSBR



NEW! Slope

Our Slope is available in surface (SM) or

Product No.: SLOPE-SM and SLOPE-ING

inground (ING) mounting.

NEW! Triangular Hoop

Our Triangular Hoop is available for 5, 7, and 9 bikes. Additionally, it's available in surface (SM) or inground (ING) mounting. Add "-SM" or "-ING" for desired mounting option.

Product No.: TRIANGULARHOOP5,
TRIANGULARHOOP7, TRIANGULARHOOP9



NEW! Circular Hoop

Our Circular Hoop is available for 5, 7, and 9 bikes. Additionally, it's only available with inground mounting.

Product No.: CIRCULARHOOP5-ING, CIRCULARHOOP7-ING, CIRCULARHOOP9-ING



NEW! Cyclist

Our Cyclist is available in surface (SM) or inground (ING) mounting.

Product No.: CYCLIST-SM and CYCLIST-ING

ALL-ALUMINIUM COLLECTION & DOG PARK

completing your space

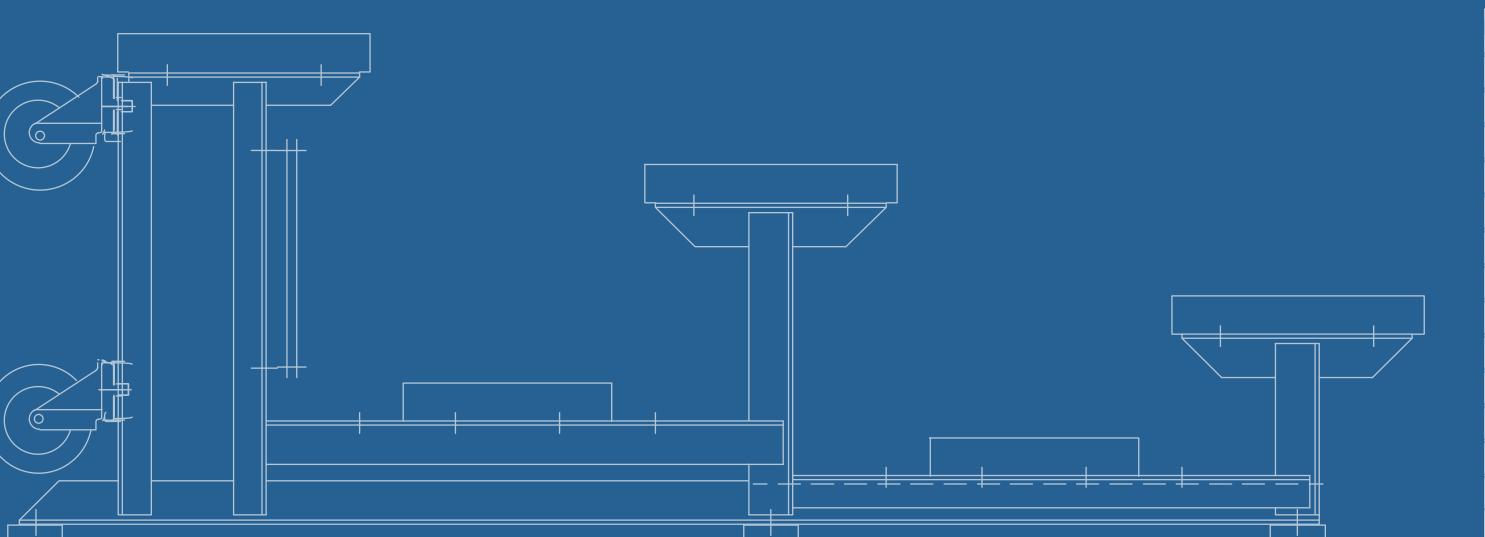
Our all-aluminum product line, along with our recycled dog park amenities, are **the perfect addition** to your growing space! As some of the most needed and popular products in the parks and recreation industry, you'll find **what you're looking for**.






62 All-Aluminum Collection

66 Dog Park





All-Aluminum Benches

COLLECTION

STYLES IN THIS COLLECTION



Permanent Team Bench 2 STYLES | 5 LENGTHS



Moveable Team Bench 2 STYLES | 5 LENGTHS



Comfort Team Bench 2 MOUNTING OPTIONS | 5 LENGTHS



Player's Bench with Shelf 4 LENGTHS

NEW! Permanent Team Bench

Our Permanent Team Bench features one or two 2" x 10" clear anodized seat planks on a single leg 2" square tube aluminum frame. Designed to be permanently mounted into concrete. Available in a single or double seat plank design.

uct No.	Lengths
ALS	6', 7.5', 15', 21', 27'
ALDBLS	6′, 7.5′, 15′, 21′, 27′
	uct No. Als Aldbls

NEW! Moveable Team Bench

Our Moveable Team Bench features one or two 2" x 10" clear anodized seat planks on a 2" square tube aluminum frame. Designed for easy mobility. Available in a single or double seat plank design. Frame features pre-drilled holes for surface mounting if desired.

	Product No.	Lengths
Single Plank	BXXALPSM	6', 7.5', 15', 21', 27'
Double Plank	BXXALDBLPSM	6', 7.5', 15', 21', 27'

NEW! Comfort Team Bench

Our Comfort Team Bench features a 2" x 12" clear anodized seat plank and 2" x 10" backrest on either a single or double leg 2" square tube aluminum frame. Available as portable/surface mount or inground mount.

	Product No.	Lengths
Portable	BXXWBALPSM	6', 7.5', 15', 21', 27'
Inground Mount	BXXWBALS	6', 7.5', 15', 21', 27'

NEW! Player's Bench with Shelf

Our Player's Bench with Shelf features a 2" x 10" clear anodized seat plank, backrest, and a double 2" x 10" shelf all mounted to a unique all-aluminum angle frame.

	Product No.	Lengths
Player's Bench	BXXWBALSHELF	7.5′, 15′, 21′, 27′

ORDERING: Please replace the (XX) in product number with length desired (B75ALS).

FRAME OPTIONS: All benches on this page, with the exception of the Player's Bench with Shelf, are available with galvanized steel frames. Please speak to your sales representative for more information.

All-Aluminum Tables

COLLECTION

STYLES IN THIS COLLECTION



Scorer's Table 3 LENGTHS



Rectangular Picnic Table 2 STYLES | 4 LENGTHS



Square Picnic Table 2 SIZES

NEW! Scorer's Table

Our Scorer's Table features a 1' 7" wide clear anodized top and a single 2" x 10" clear anodized bench seat all mounted on a unique aluminum angle frame.

	Product No.	Lengths
Scorer's Table	T##ALST	6', 7.5', 8'

NEW! Rectangular Picnic Table

Our Rectangular Picnic Table features a 2' 4 1/2" wide clear anodized aluminum top and two 2" x 10" clear anodized bench seats all resting on a 2" square tube aluminum frame. Available as standard or wheelchair accessible.

	Product No.	Lengths
Standard	T##ALP	6', 7.5', 8', 15'
Accessible	T##ALHDCP	8', 15'

NEW! Square Picnic Table

Our Square Picnic table features a square clear anodized aluminum top and four 2" x 10" bench seats all resting on a 2" square tube aluminum frame.

	Product No.	Sizes
Square	TXXALP	38", 48"

ORDERING: Please replace the (XX) in product number with length or size desired (T48ALP).

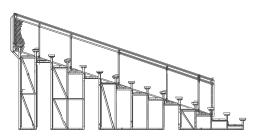
.....

FRAME OPTIONS: Our Rectangular Picnic Tables are available with galvanized steel frames. Please speak to your sales representative for more information.

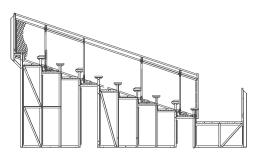
www.srpsiteamenities.com | 63 **62** | www.srpsiteamenities.com

Aluminum Bleachers

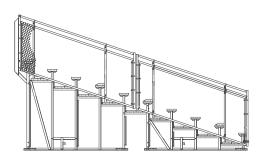
STYLES IN THIS COLLECTION



Non-Elevated Bleacher
4 LENGTHS



Elevated Bleacher 3 LENGTHS



Transportable Bleacher
3 LENGTHS

NEW! Non-Elevated Bleacher

Our all-aluminum Non-Elevated Bleacher is a great choice for a mid-sized venue. All models features a chain-link guardrail and most models feature a 4' center aisle. All of our Non-Elevated Bleachers have an 8" rise per row and a 24" tread depth.

Depending upon the bleacher you choose, our Non-Elevated Bleachers can sit between 42 and 274 spectators.

	Product No.	Lengths
5 Row	BL5XXNE	15', 21', 27', 33'
10 Row	BL10XXNE	15', 21', 27', 33'
15 Row	BL15XXNE	21', 27', 33'

NEW! Elevated Bleacher

Our all-aluminum Elevated Bleacher is a great choice for a large-sized venue. All models feature a chain-link guardrail and most models feature a 4' center aisle. All of our Elevated Bleachers have an 8" rise per row and a 24" tread depth.

Depending upon the bleacher you choose, our Elevated Bleachers can sit between 54 and 184 spectators.

	Product No.	Lengths
5 Row	BL5XXE	21', 27', 33'
10 Row	BL10XXE	21', 27', 33'

NEW! Transportable Bleacher

Our all-aluminum Transportable Bleacher may be towed on site by use of a pick-up truck or tractor. All models feature a chain-link guardrail and most models feature a 4' center aisle. All of our Transportable Bleachers have an 8" rise per row and a 24" tread depth. Depending upon the bleacher you choose, our Transportable Bleachers can sit between 42 and 144 spectators.

	Product No.	Lengths
5 Row	BL5XXTRS	15', 21', 27'
10 Row	BL10XXTRS	15', 21', 27'

Bleacher Transport Kit (BLTRSKITXX) required to move unit.

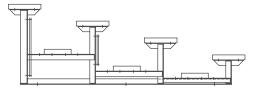
ORDERING: Please replace the (XX) in product number with length desired (BL515TRS).

•••••

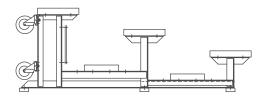
Aluminum Bleachers

COLLECTION

STYLES IN THIS COLLECTION



Low Rise Bleacher
5 LENGTHS



Tip and Roll Bleacher
5 LENGTHS

NEW! Low Rise Bleacher

Our all-aluminum Low Rise Bleacher is a great economical choice perfect for a variety of venues, such as soccer and softball fields found at recreation centers. All of our Low Rise Bleachers have a 6" rise per row and a 24" tread depth. Depending upon the bleacher you choose, our Low Rise Bleachers can sit between 15 and 72 spectators.

	Product No.	Lengths
3 Row	BL3XXLR	7.5', 9', 15', 21', 27'
4 Row	BL4XXLR	7.5', 9', 15', 21', 27'

NEW! Tip and Roll Bleacher

Our all-aluminum Tip and Roll Bleachers are perfect for indoor gym use as they feature non-marring swivel caster wheels and rubber pads to protect your floors. All of our Tip and Roll Bleachers have a 6" rise per row and a 24" tread depth. Depending upon the bleacher you choose, our Low Rise Bleachers can sit between 15 and 54 spectators.

	Product No.	Length
3 Row	BL3XXTNR	7.5', 9', 15', 21', 27'


ORDERING: Please replace the (XX) in product number with length desired (BL37.5TNR).

Bleachers

More details!

Looking for more detailed information on our bleachers? Ask your sales representative to send you our digital bleachers catalog.





Dog Park Bench

STYLES IN THIS COLLECTION



Standard Dog Park Benches
2 STYLES | 2 DESIGNS



Standard Classic Dog Park Bench
1 STYLE | 2 DESIGNS



Classic Wingline Dog Park Bench



Custom Logo or Design Dog Park Bench
ADD YOUR OWN LOGO OR DESIGN

NEW! Standard Dog Park Benches

	Product No.	Length	
UltraLeisure™	B6WBUL#	6′	
UltraLeisure™ Perforated	B6WBULPERF#	6′	

NEW! Standard Classic Dog Park Bench

	Product No.	Length
Classic	B6WBCLASSIC	6'

NEW! Classic Wingline Dog Park Bench

	Product No.	Length
Classic	B6WBCLASSICWINGLINE#	6′

Custom Logo Dog Park Benches

Logo benches and trash receptacles are a great way to parade your brand and leave a visual impression on your guests. Additionally, custom logo benches can be used as a way to generate income to use towards park maintenance. Use these products to advertise local veterinarians and pet stores by adding the company's name or logo. A one-time logo set-up fee applies. As a design option, colored back plates are available at an additional charge and allow your design to pop

MOUNTING OPTIONS: For mounting options, please replace the (#) in product number with mounting option desired using the key below (B6WBULP-PAWS).

P= PORTABLE SM = SURFACE MOUNT S = INGROUND MOUNT

STANDARD DESIGN CHOICES: Paws or bones? To denote your desired design, please add -PAWS or -BONES to the end of each product number after the mounting option has been applied (B6WBULP-PAWS). Logo set-up fees <u>do not</u> apply to our standard design choices.





Dog Park Trash Receptacle

STYLES IN THIS COLLECTION



Standard Dog Park Receptacle
2 STYLES | 2 DESIGNS



Classic Dog Park Receptacle



Custom Logo or Design Dog Park Receptacle

ADD YOUR OWN LOGO OR DESIGN

NEW! Standard Dog Park Trash Receptacles

	Product No.	Capacity
Standard	TR32-#	32
Perforated	TR32PERF-#	32

NEW! Classic Dog Park Trash Receptacles

	Product No.	Capacity
Classic	TR32CLASSIC-#	32

Custom Logo Dog Park Trash Receptacles

Logo benches and trash receptacles are a great way to parade your brand and leave a visual impression on your guests. Additionally, custom logo trash receptacles can be used as a way to generate income to use towards park maintenance. Use these products to advertise local veterinarians and pet stores by adding the company's name or logo. A one-time logo set-up fee applies. As a design option, colored back plates are available at an additional charge and allow your design to pop.

STANDARD DESIGN CHOICES: Paws or bones? To denote your desired design, please add -PAWS or -BONES to the end of each product number (TR32-PAWS). Logo set-up fees <u>do not</u> apply to our standard design choices.

TOPS AND LINERS: Trash receptacle tops and liners are not included. Please see page 58 for options.

Trash receptacles are only available in our textured polyethylene coating.

Dog Log Let's Rest Limbone, Anyone? PAGE 70



Dog Park Play Products

WHY we are different

Along with our dog park site amenities, we offer a full line of recycled dog park play products. Our dog park selections provide opportunities for dogs to exercise their minds and bodies by catering to dogs of all abilities and confidence levels. In addition to the individual pieces seen here, we also offer pre-designed dog park play packages.

Features And Benefits

- 100% Recycled HDPE Posts
- Durable and UV Stabilized HDPE Plastic Panels
- Roto-molded Plastic with Anti-Static Inhibitors
- Easily Cleanable
- In-ground Mount



High Jump
Product No.: RECFO011XX



Home Sweet Home

Product No.: RECFO010XX



Jump Through

Product No.: RECF0014XX



Let's Rest
Product No.: RECF0009XX



Limbone, Anyone?

Product No.: RECF0003XX

Our Limbone bar adjusts to four different heights.



Nice Turn

Product No.: RECF0013XX



Over and Under

Product No.: RECF0012XX



Step Up

Product No.: RECF0005XX



Through the Target
Product No.: RECF0006XX



Through the Tunnel
Product No.: RECF0004XX



Walk the Plank

Product No.: RECF0015XX




Camel Hump Climber

Product No.: RECF0001XX



Climb and Sit

Product No.: RECF0002XX



 $\begin{array}{c} Dog\ Log \\ \\ \textbf{Product\ No.:}\ \mathsf{RECF0008XX} \end{array}$



More details!

Looking for more detailed information on our dog park play products? Ask your sales representative to send you our digital dog play catalog.

COMPLETE YOUR SPACE


COMPLETE YOUR SPACE WITH

Shelter, Shade, and Playgrounds

Don't just stop at site amenities! We have shade and shelter solutions available in many shapes and sizes to meet all needs. We also offer an extensive line of steel and recycled Visit srpshelter.com, srpshade.com, and srpplayground.com for more information.













Warranty and Options

LIMITED WARRANTY

Superior Recreational Products (SRP) warrants that its product will be free from defects in materials and workmanship as well as maintain structural integrity for the periods listed below from the date of invoice and once SRP has been paid in full. This warranty is in effect only if the product has been assembled and installed strictly in accordance with the setup instructions provided by SRP, good construction practices, and has been subjected only to normal use and exposure.

- 5-Year limited Warranty on Site Amenities
- 1-Year Limited warranty on moving parts and materials not covered above

The Limited Warranty excludes abnormal conditions, contingent liability, cosmetic defects such as scratches, dents, marring, stripping, peeling, or fading; damage due to incorrect installation, vandalism, misuse, accident wear and tear from normal use; exposure to extreme weather, immersion in salt or chlorine water, damage due to sand, salt spray, or other abrasive and corrosive material; unauthorized repair or modification, abnormal use, or lack of maintenance. The warranty does not cover damages due to "acts of God" such as hail, flooding, lightning, tornadoes, sand storms, shifts of terrain, earthquakes, mudslides, and windstorms.

In the unlikely event of failure, SRP reserves the right to alter the design, color, or contributing factors to rectify the condition and help prevent any future reoccurrence(s). SRP has the option to repair or replace any defect in materials.

The warranty is void if any changes, modifications, additions, or attachments are made to the product without the written consent of the manufacturer.

SRP excludes any implied warranty of merchantability, fitness, or purpose, and there are no warranties which extend beyond the description of the face hereof. Under no circumstances will SRP be responsible for any indirect, special, consequential, incidental, or liquidated damages due to breach of warranty and such damages are specifically excluded from the warranty.

The owner shall notify SRP with original Sales Order Number issued from SRP to arrange for an inspection within 30 days after discovery of any defect under this warranty and before any alteration or repair is made or attempted. This Limited Warranty shall be null and void if the owner makes any alterations in design.

This warranty is the only express warranty given by the company. No person has authority to change or add to these obligations and liabilities. The company reserves the right to determine whether the fault is caused by faulty workmanship, material, or the part that is defective.

Powder Coat

Superior Recreational Products offers a 5-year Limited Warranty for powder coating to the original purchaser. This Limited Warranty is for factory applied finish only, Damage occurring from shipping, erection, vandalism, accidents, or field modification is not covered in this limited warranty and will require field touch-up immediately and periodically thereafter. The owner must report any defect in powder coat at the time the installation is completed. Not covered by this Limited Warranty are acute angles, welds, and end plates.

The Limited Warranty for powder coating provides the following after a 5-year exposure period when applied according to the recommendations listed on the product's technical data sheet and appropriate surface preparation has been

- The coatings shall retain their original color with a ΔE of <7.5 units for high chroma colors, (Yellows, Reds, Oranges, ETC.) and a ΔE of<5.0 units for low chroma colors, when tested in accordance with ASTM D 2244.
- The coating shall retain a minimum of 50% of its original glass level after washing, when tested in accordance with ASTM D 523.
- The coating shall exhibit chalking no worse than numerical rating of 6, when evaluated in accordance with ASTM D 659-80.

Cancellation, Return, and Shipping Policy

To view our return policy, please visit superiorrecreational products.com/returns. To view our shipping policy, please visit superiorrecreational products.com/ shipping. For additional information and information on Return Material Authorizations, please call 1.800.327.8774.

TOP AND SEAT COATING OPTIONS

SRP Site Amenities is the only company in our industry that offers the two industry standard coatings for indoor and outdoor site amenities at the same cost. *Plastisol*, a liquid PVC, has been the traditional coating. The product is dipped in liquid plastisol and baked, creating a hardened surface. *Textured* **Polyethylene**, SRP's top-selling coating, is powder based. The textured polyethylene powder is placed in a fluidized vat where the product is dipped and then baked. You may choose either a plastisol or textured polyethylene coating for your SRP Site Amenities product (see exceptions below).

- solid top tables
- custom letter products
- Plasti-Plank

- · trash receptacles
- one piece benches

SRP Site Amenities is the only company that puts a 90% gloss shine on our plastisol products, which helps with UV protection. While our competitors' products have a porous surface that is susceptible to stains and dirt build-up, SRP's plastisol is *completely smooth* which acts as a stain repellent and helps prevent dirt build-up. This coating does require minimal maintenance to prohibit environmental conditions from effecting the coating.

Textured Polyethylene

Traditionally, Polyethylene is very easily scratched and marred causing it to be difficult to fix. By using a *textured surface*, SRP has eliminated this problem! Our textured polyethylene coating helps hide the scratches and mars, while keeping the product looking better longer. Unlike Plastisol, polyethylene leaves no drips on the product. This coating is maintenance free.

WHAT'S THE DIFFERENCE?

	PLASTISOL	TEXTURED POLYETHYLENE
FEEL	Softer Feel	Harder Feel
THICKNESS	Approx. 1/4" Thick	Approx. 1/8" Thick
DRIPS	Very Possible	No
UV PROTECTION	Yes	Yes
APPLICATION	Outdoor/Indoor	Outdoor/Indoor
ANTI-FUNGUS	Yes	Yes
FINISH	High Gloss Shine	Textured Finish

Frame Style COLLECTION

OUR FRAME STYLES INCLUDE:

TABLES





⊕alied www.srpsiteamenities.com | 75 74 | www.srpsiteamenities.com

PAGE 46

PAGE 46

Metal Design COLLECTION

OUR METAL DESIGNS INCLUDE:

Regal | RC

3/4" #9 expanded metal inside a 2" x 2" iron frame



Innovated | INNV

small hole (½") punched steel with a 2" x 2" iron frame



Infinity Innovated | INFINNV small hole (1/2") punched steel

with a 2" x 2" iron frame, angled



Innovated Rolled | INNVROLL

small hole (½") punched steel with rolled edges



Classic | CLASS

³/₄" #9 expanded metal inside ribbed steel with rolled edges



UltraLeisure™ | UL

3/4" #9 expanded metal inside a 1/4" x 2" metal strap frame



L Series | L

11/2" #9 expanded metal inside a 1/8" x 2" metal strap frame



Coating and Colors COLLECTION

OUR COATINGS AND COLORS INCLUDE:

Textured Polyethylene Colors



Perforated | PERF

large hole (¾") punched

Infinity | INF

³/₄" #9 expanded metal inside a

2" x 2" iron frame, angled

Rolled | ROLL

3/4" #9 expanded metal

with rolled edges

Slatted | SLAT

ribbed steel with heavy duty 4" sides

Classic Rolled | CLASSROLL

ribbed steel with

rolled edges

UltraLeisure™ Perforated | ULPERF

large hole (3/4") punched steel

inside a 1/4" x 2" metal frame

Platsi-Plank | PP

11 gauge steel that provides

a solid surface























Clay

Plastisol Colors















Frame Colors



